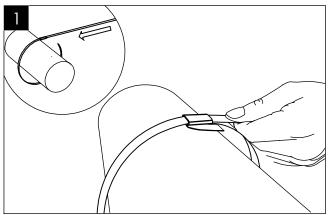
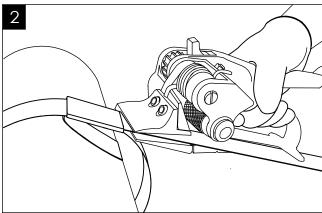


Steel Strapping Tensioner

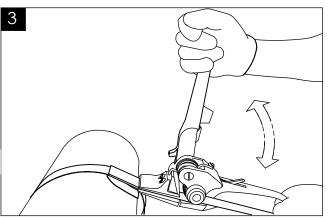
OPERATING INSTRUCTIONS



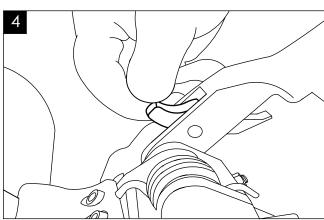
Thread seal in the strap as shown. Bend end of band under seal.



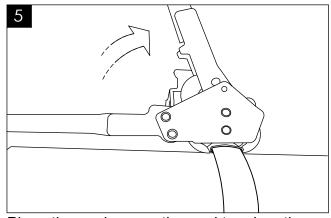
Squeeze the handle down to the base and slide tool onto top strap, feeding strap under feedwheel. Push the breaker nose against seal.



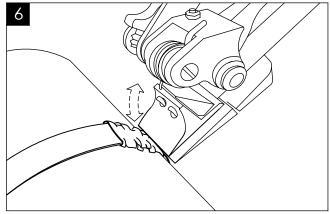
Hold the tool and strap with your left hand and move the handle forward and backward until desired tension is reached.



When desired tension is reached, push the handle pawl down to lower the handle.



Place the sealer over the seal to crimp the seal.



Bend the whole tool forward over the seal and back again a few times to break the strap.



COMPLETE PACKAGING PRODUCTS

STRAPPING • PACKAGING SUPPLIES • AUTOMATIC EQUIPMENT